

CORBIN PARK PAD SITES Metcalf at 135th Street, Overland Park, KS



SALE PRICE: \$17/SF | 0.79 ACRE & 1.02 ACRE

DEMOGRAPHICS

1 mile	3 miles	5 miles
12,354	93,843	193,510
\$98,497	\$160,284	\$146,937
	12,354	12,354 93,843

Drive Time	5 min	10 min	15 min
Estimated Population	75,448	226,588	500,008
Avg. Household Income	\$149,578	\$136,972	\$109,750

- Pad sites are Zoned Commercial, graded, and ready for development
- Corbin Park has an estimated 10 million shoppers per year, center is anchored by Scheels, JC Penney, Von Maur, Lifetime Fitness, Stein Mart, Sprouts Farmers Market, Kirkland's, Off Broadway, Dress Barn, Ulta, Sears, Corner Bakery, Old Chicago, YaYa's, Firebirds Wood Fired Grill, and Brew Top Pub & Patio, Maggiano's, Red Rock Canyon Grill, Crowley Furniture, among many more

FOR

SALE

- The outlots are surrounded by numerous major projects including Deer Creek mixed-use development, a Hen House grocery anchored shopping center, and Prairie Fire mixed-use development featuring The American Museum of Natural History at Prairie Fire, Fresh Market, REI, Pinstripes, The Newport Grill, Cinetopia Theater and Wasabi Sushi,
- Excellent access, signage, and visibility to 135th Street and Metcalf Avenue
- The demographics and household income, traffic counts, schools, and education are all ranked nationally

For More Information Contact:Exclusive AgentsMAX KOSOGLAD | 816.412.7363 | mkosoglad@blockandco.comDAVID BLOCK | 816.412.7400 | dblock@blockandco.com

CLICK HERE TO VIEW MORE LISTING INFORMATION

Block & Company, Inc., Realtors | 605 W. 47th Street, Ste. 200, Kansas City, MO 64112 | 816.753.6000 | www.blockandco.com

Al information furnished recarding property for sale or lease is from sources deemed reliable, but no warranty or representation is made as to the accuracy thereof and the same is subject to errors, omissions, changes of prices, rental or other conditions, prior sale or lease or withdrawal will



All information

CORBIN PARK PAD SITES

Metcalf at 135th Street, Overland Park, KS

rental or other

lease or withdrawal

without notice



Block & Company, Inc., Realtors | 605 W. 47th Street, Ste. 200, Kansas City, MO 64112 | 816.753.6000 | www.blockandco.com



CORBIN PARK PAD SITES Metcalf at 135th Street, Overland Park, KS



CORBIN PARK PHOTOS

















New Apartment Elevation

Block & Company, Inc., Realtors | 605 W. 47th Street, Ste. 200, Kansas City, MO 64112 | 816.753.6000 | www.blockandco.com

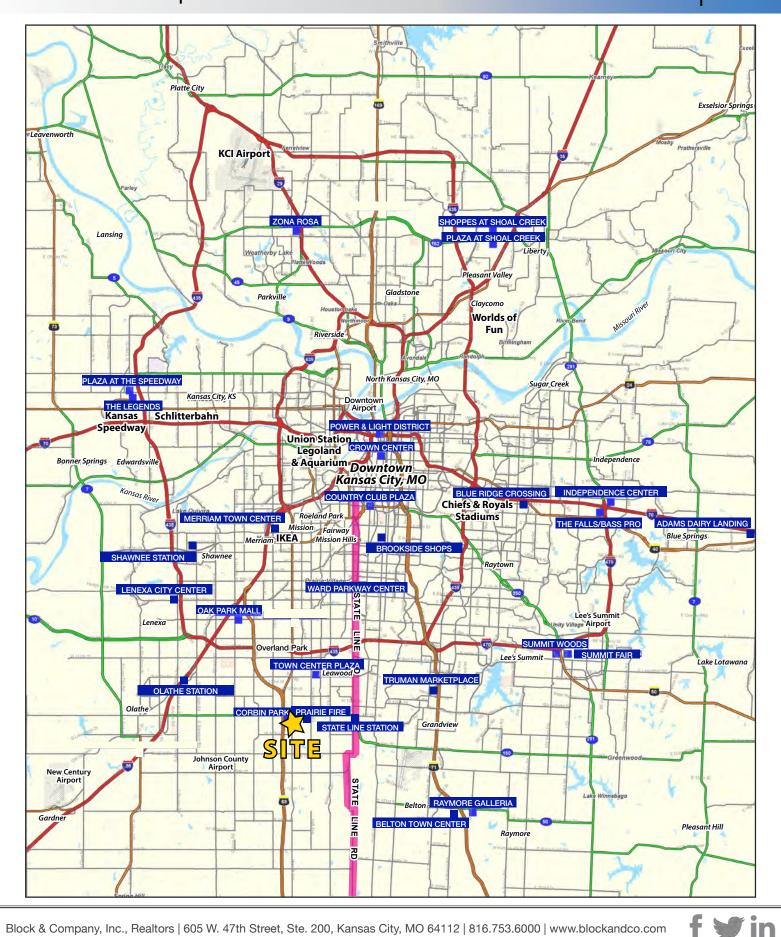
All information furnished regarding property for sale or lease is from sources deemed reliable, but no warranty or representation is made as to the accuracy thereof and the same is subject to errors, omissions, changes of prices, rental or other conditions, prior sale or lease or withdrawal without no



CORBIN PARK PAD SITES

Metcalf at 135th Street, Overland Park, KS





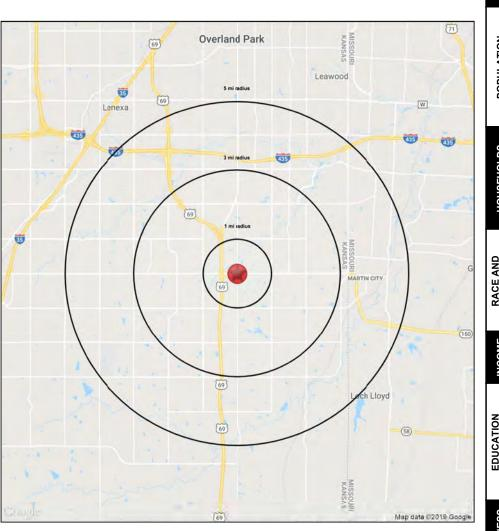
Al information furnished regarding property for sale or lease is from sources deemed reliable, but no warranty or representation is made as to the accuracy thereof and the same is subject to errors, omissions, changes of prices, rental or other conditions, prior sale or lease or withdrawal without no



All information

CORBIN PARK PAD SITES Metcalf at 135th Street, Overland Park, KS

FOR SALE



135th	Street & Metcalf Avenue	A mail and the s	0	F and an allow			
1 mi radius 3 mi radius 5 mi radius Overland Park, KS 66223							
POPULATION	2018 Estimated Population	12,354	93,843	193,510			
	2023 Projected Population	13,093	98,808	203,219			
	2010 Census Population	8,531	84,612	173,370			
	2000 Census Population	4,230	65,550	139,014			
	Projected Annual Growth 2018 to 2023	1.2%	1.1%	1.0%			
	Historical Annual Growth 2000 to 2018	10.7%	2.4%	2.2%			
	2018 Median Age	40.0	39.8	40.8			
	2018 Estimated Households	5,766	37,151	77,874			
HOUSEHOLDS	2023 Projected Households	6,075	39,184	81,897			
ЮН	2010 Census Households	3,760	31,982	67,660			
ISE	2000 Census Households	1,377	22,930	51,950			
-PC	Projected Annual Growth 2018 to 2023	1.1%	1.1%	1.0%			
	Historical Annual Growth 2000 to 2018	17.7%	3.4%	2.8%			
	2018 Estimated White	76.4%	82.6%	83.8%			
	2018 Estimated Black or African American	6.1%	4.0%	4.5%			
RACE AND ETHNICITY	2018 Estimated Asian or Pacific Islander	13.6%	10.1%	8.1%			
₩Ž	2018 Estimated American Indian or Native Alaskan	0.4%	0.2%	0.2%			
NS E	2018 Estimated Other Races	3.7%	3.1%	3.4%			
	2018 Estimated Hispanic	4.2%	3.7%	4.2%			
ų	2018 Estimated Average Household Income	\$98,497	\$160,284	\$146,937			
INCOME	2018 Estimated Median Household Income	\$88,293	\$120,039	\$114,033			
Ň	2018 Estimated Per Capita Income	\$45,978	\$63,490	\$59,187			
	2018 Estimated Elementary (Grade Level 0 to 8)	0.5%	0.6%	0.8%			
1_	2018 Estimated Some High School (Grade Level 9 to 11)	1.7%	1.1%	1.3%			
£ Q	2018 Estimated High School Graduate	8.7%	7.7%	9.2%			
EDUCATION (AGE 25+)	2018 Estimated Some College	14.7%	13.8%	15.3%			
DG D	2018 Estimated Associates Degree Only	7.1%	6.5%	6.8%			
"	2018 Estimated Bachelors Degree Only	39.0%	40.7%	39.4%			
	2018 Estimated Graduate Degree	28.2%	29.7%	27.1%			
BUSINESS	2018 Estimated Total Businesses	903	4,887	10,234			
	2018 Estimated Total Employees	10,965	71,736	147,118			
	2018 Estimated Employee Population per Business	12.1	14.7	14.4			
	2018 Estimated Residential Population per Business	13.7	19.2	18.9			

Block & Company, Inc., Realtors | 605 W. 47th Street, Ste. 200, Kansas City, MO 64112 | 816.753.6000 | www.blockandco.com

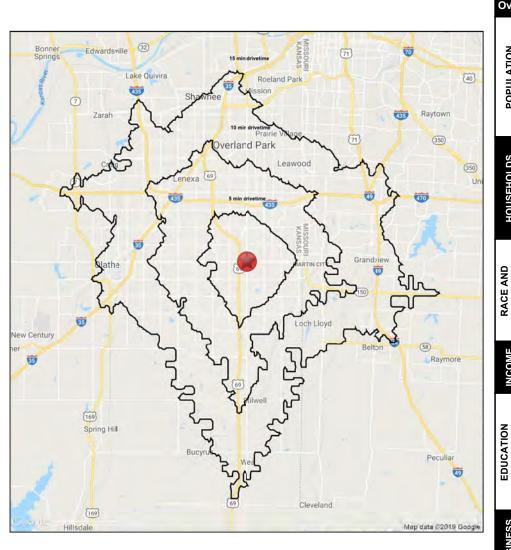


1-3-5 MILE RADIUS RING MAP & DEMOS



CORBIN PARK PAD SITES Metcalf at 135th Street, Overland Park, KS

FOR SALE



5-10-15 MINUTE DRIVE TIME MAP & DEMOS

135th	n Street & Metcalf Avenue	5 min	10 min	15 min
Over	land Park, KS 66223	drivetime	drivetime	drivetime
	2018 Estimated Population	75,448	226,588	500,008
	2023 Projected Population	79,487	238,040	523,818
POPULATION	2010 Census Population	67,889	204,581	463,271
<u>-</u>	2000 Census Population	53,745	169,751	415,357
l d	Projected Annual Growth 2018 to 2023	1.1%	1.0%	1.0%
۲ a	Historical Annual Growth 2000 to 2018	2.2%	1.9%	1.1%
	2018 Median Age	39.5	40.5	38.7
	2018 Estimated Households	30,708	92,338	207,944
DS.	2023 Projected Households	32,391	97,205	218,093
ЮГ	2010 Census Households	26,361	80,922	186,836
HOUSEHOLDS	2000 Census Households	19,104	64,247	164,434
NOF	Projected Annual Growth 2018 to 2023	1.1%	1.1%	1.0%
	Historical Annual Growth 2000 to 2018	3.4%	2.4%	1.5%
	2018 Estimated White	81.5%	83.3%	79.3%
	2018 Estimated Black or African American	4.4%	4.9%	9.0%
RACE AND ETHNICITY	2018 Estimated Asian or Pacific Islander	10.6%	7.6%	5.4%
IJŽ	2018 Estimated American Indian or Native Alaskan	0.2%	0.3%	0.4%
a F∃	2018 Estimated Other Races	3.2%	4.0%	5.9%
	2018 Estimated Hispanic	4.0%	5.2%	8.1%
Щ	2018 Estimated Average Household Income	\$149,578	\$136,972	\$109,750
NCOME	2018 Estimated Median Household Income	\$112,187	\$107,007	\$88,128
Ň	2018 Estimated Per Capita Income	\$60,920	\$55,874	\$45,714
	2018 Estimated Elementary (Grade Level 0 to 8)	0.6%	1.0%	1.8%
	2018 Estimated Some High School (Grade Level 9 to 11)	1.2%	1.6%	2.8%
10 f	2018 Estimated High School Graduate	8.1%	10.1%	15.2%
EDUCATION (AGE 25+)	2018 Estimated Some College	13.9%	16.4%	19.2%
A D D	2018 Estimated Associates Degree Only	6.9%	7.3%	7.8%
μ	2018 Estimated Bachelors Degree Only	40.3%	38.0%	32.7%
	2018 Estimated Graduate Degree	29.1%	25.6%	20.6%
ŝ	2018 Estimated Total Businesses	3,949	13,604	25,389
NES	2018 Estimated Total Employees	56,093	200,648	366,544
BUSINESS	2018 Estimated Employee Population per Business	14.2	14.7	14.4
	2018 Estimated Residential Population per Business	19.1	16.7	19.7

Block & Company, Inc., Realtors | 605 W. 47th Street, Ste. 200, Kansas City, MO 64112 | 816.753.6000 | www.blockandco.com

